# RADLEY

LONDON

## series 03 - getting started

Please take a few minutes to read through these instructions, they will help ensure you get the best from your smartwatch. You can also visit our website or scan this QR code for lots of helpful information and video guides. And of course, if you have any questions, please get in touch, we're here to help!





www.radley.co.uk/smart-watches-instructions/

### DOWNLOADING THE RADLEY LONDON App.





To download our app, search for RADLEY LONDON App. or scan the appropriate QR code for installation. Use your smart phone camera or QR code reader

## COMPATIBILITY

The RADLEY LONDON app will work on the following smartphones:

- Android (version 4.4 and above)
- Apple IOS (version 8.0 and above)

Please ensure the app is the latest version and has Bluetooth 5.0

#### CONNECTING BAND TO MOBILE PHONE

- 1. Enable Bluetooth on your smart phone.
- 2. Open the RADLEY LONDON App. on your smart phone.
- 3. Review and accept privacy policy.
- 4. Set your profile following the steps presented.
- 5. Set your goals following the steps presented.
- 6. To connect your watch, tap the green icon & select your watch from the list.
- 7. Tap OK to allow notifications to appear on your smartwatch.

Visit our SUPPORT section to view our video guide.

DISCONNECTING YOUR SMART WATCH & PHONE

- 1. Open the RADLEY LONDON App. on your smart phone.
- 2. Tap disconnect device in Settings.
- 3. Forget your device on your smart phones Bluetooth settings.

## **HOW TO CHARGE**

- 1. Line up the 2 pins to the charging spots on the back of the watch
- 2. The pins are magnetic and will secure the charger in place.
- 3. Plug in the USB cable to a power source. Once connected, the charging icon will appear on screen.
- 4. Please charge the band when it displays low battery.
- 5. A 2 hour charge time is sufficient to fully charge your smartwatch. Please ensure you do not exceed a 2 hour charge period.

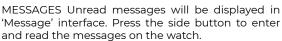
### **OPERATION INTRODUCTION**

- · To switch on the watch, press and hold the side button until the display is on.
- · To switch off the watch, press the side button repeatedly until "more" icon shows on the display and then long press to enter in "Power off", long press the side button again.
- · You can press the side button, or turn on gesture control in advanced settings of RADLEY LONDON App. and raise your hand to light the screen.

TIME SCREEN There are 3 different time screens to select

from, press the side button to select the one you prefer.



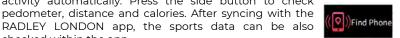




MORE Press the side button repeatedly until MORE icon shows on the display and long press the side button to access 'Power off', 'About', 'Find Phone' and 'Reset'.



POWER OFF Long press side button to turn off the



FIND YOUR PHONE OR SMARTWATCH Once the smart watch is connected to the App., the find phone feature will be available. Access via sub menu and then more. Press the side button and your phone will sound a locator alarm. To find your tracker from your phone, select find device from settings menu.



RESET Long press the side button, your watch will be reset and restart.



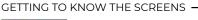
ACTIVITY REMINDER Turn on the sedentary reminder you've set in the RADLEY LONDON app. Your watch will vibrate to remind you to take a little excercise.



CALL ALERTS After successfully connecting with the RADLEY LONDON app, turn on 'Notifications' in Settings, and you will receive call notifications on your smartwatch.



CAMERA CONTROL Once connected to the App., the photo feature will be accessible via settings. By selecting 'take photo', you can take an image on your camera phone by pressing the side button on your watch. The photo will automatically save onto your phone gallery for Android devices, or the option to save/retake on iOS devices.





DAILY ACTIVITIES The smartwatch will record your daily activity automatically. Press the side button to check checked within the app.









sports data in the app.



Note: If your exercise time is less than 5 minutes, the data will not be saved.

SLEEP Wear the watch to fall asleep during 9:00 p.m. to

9:00 a.m.; the watch can record your sleep data of last night

on the next day. Press the side button to check the sleep

ACTIVITY TRACKING Press the side button repeatedly until

Sports icon is displayed & long press the side button to enter

in the multi-sport mode. The smart watch has 4 sports

modes: Walking, Running, Cycling, Hiking Run Indoors and

Gym. Long press side button to select and then enjoy your sport. The smart watch will record your data. After your

sports, you can long press the side button twice to stop recording and save the sports data. You can also check your



WEATHER After connecting with the RADLEY LONDON app, you can select city in advanced settings of the app. and the weather of this city will be displayed on your smartwatch.

Please note: Your RADLEY smartwatch will reset every day at midnight. Data is stored on the tracker for 7 days. For best results, ensuring activities and a full history are recorded, we recommend you sync your tracker to the App. daily.

SPECIFICATIONS :

RAM/ROM 32k/512k Multi-Sport Hiking, Walking,

LCD Screen Size 0.96" One touch Running, Cycling, Run Indoor & Gym Built-in rechargeable lithium battery Bluetooth BT5.0 Battery

Call Reminder Yes **Battery Capacity** 90mAH

Notification Yes Bluetooth Connected Up to 4 days

Up to 10 days Standby Time Charge Time 2 hours Water Resistant Nο

No Heart Rate Operating Frequency 2402-2480 Mhz

#### **BAND ADJUSTMENT**


Your RADLEY bracelet or mesh band can be easily adjusted, please follow these instructions to achieve the perfect fit.

BRACELET - Watches with removable links are a quick & easy way of being MESH BRACELET - Unlock the clamp by using the appropriate tool. Move the entire

able to shorten bracelets. Lift the tab at the end of the centre section on both clasps and remove link. Only applicable to watches with bracelet bands.



clasp to adjust length by sliding along the bracelet. Adjust the length while wearing the watch to make sure you get a good fit. Make sure the clasp is positioned into the molded indent on back of the bracelet. Lock the clamp plate in position by pressing it into place using your thumb. DO NOT use the retaining bar to gain leverage as this will cause damage preventing the clasp to lock.



#### HOW TO CARE FOR YOUR SMART WATCH

Do not wear your smartwatch whilst applying sprays or creams. Do not allow contact with any corrosive agent e.g. paint, solvents or adhesives, as this may affect the finish of the smartwatch. Your smartwatch is not suitable for swimming or showers. Do not immerse in water. Do not try to replace or disassemble the battery

#### STRAP CARE

Environmental conditions can affect the durability of your strap. Please treat it with care and limit exposure to direct heat or sunlight. Keep your watch dry and away from wet surfaces. Do not use chemical cleaners on your strap and avoid contact with cosmetic products, such as fake tan or perfumes. Light soiling can be cleaned using a weak soapy water solution on a barely damp soft cloth. Please be aware light coloured straps i.e. whites, creams and pastel colours, are prone to attract colour transfer from other surface materials and cosmetic substances. Please take care whilst wearing these products as discolouration of straps is not covered within the guarantee.

#### SILICONE STRAP CARE

To keep your silicone strap looking good, clean it regularly with mild soap and water to remove any dirt, oils, lotions etc., ensuring the case of your smartwatch does not get wet. When you are not wearing your smartwatch, we recommend you store it in the gift box received with purchase.

Smartwatches use multiaxis inertial sensors called accelerometers. These detect wrist movement in order to measure steps. However, some wrist actions whilst standing or sitting can mimic the arm movement of a step and can therefore falsely record steps. The step count recorded each day should be used as a guide only.

Quality and style are at the heart of what we do. RADLEY certifies this smartwatch is produced using premium materials and is fully tested before leaving our manufacturing centre.

Your timepiece is guaranteed against any defective parts and construction for 2 years from the date of purchase. Your guarantee is only valid if you present your original receipt when returning the item. This guarantee provides you with rights in addition to your consumer statutory rights and therefore does not limit your statutory rights. Please note this guarantee does not cover lenses, bands, straps or bracelets, water penetration or batteries. Additionally, breakages caused by accident or maltreatment are not covered.

All products should be returned to: PH Services, Precision House, Unit 4, Starley Way, Solihull, B37 7GN. Please contact us before sending in your product and we'll guide you through the process

#### CONTACT US

If you require any further assistance using your RADLEY smartwatch or our RADLEY LONDON App we are here to help!

You can also contact the RADLEY customer service team Monday to Friday, 9AM to 4PM on:





+44 (0) 121 524 1400 radleywatches@peershardy.co.uk

There is also lots of information on our website https://www.radley.co.uk/smart-watches-instructions/ that you may find helpful.

### PRIVACY POLICY

 $Please\ check\ https://www.radley.co.uk/smartwatchprivacypolicy/\ to\ view\ our\ privacy\ policy.\ Please\ remember\ to\ check\ for\ updates\ periodically.$ 

IMPORTANT SAFETY INFORMATION - BEFORE USING THE PRODUCT, PLEASE FAMILIARISE YOURSELF WITH ALL OF THE SAFETY INFORMATION AND INSTRUCTIONS FOR USE!

BATTERY WARNINGS Do not attempt to replace the battery, open the device enclosure or disassemble your RADLEY product. Doing so can result in a safety hazard • The integrated rechargeable battery cannot be removed or replaced • Substances within RADLEY smartwatch battery may harm the environment or cause injury if handled or disposed of improperly. In the unlikely event of contact with battery acid, thoroughly flush the affected area with plenty of clean water and seek IMMEDIATE medical attention. When the battery is fully charged disconnect from charger, DO NOT exceed 2 hour charge time

DEVICE WARNINGS This is a Class A product. In a domestic environment, this product may cause radio interference. In which case the user may be required to take adequate measures Ensure your smartwatch correctly engages with the charging contacts. Before each use, please check the product for damage, do not use if the product is damaged. This is not a toy, children should not play with this product. Never attempt to open your smartwatch, this may result in danger. Protect the product from strong impacts, vibrations, direct sunlight and dirt. Do not place heavy objects on the product. Do not exert pressure on the product. Avoid strong magnetic fields e.g. loudspeakers. Salt and thermal water can lead to the corrosion of metal parts. Remove the product before using saunas as the temperature difference can cause condensation. Do not operate the product near heat sources e.g. radiators or other devices emitting heat. Do not cover the product during operation or charging. Never use the product on aeroplanes, in hospitals, service rooms, or near medical electronic systems. The wireless signals transmitted could impact the functionality of sensitive electronics. Do not use your RADLEY product if the display is cracked. Do not expose your RADLEY product to extremely high or low temperatures Do not use abrasive cleaners to clean your RADLEY product it see your RADLEY product it is stracked. Do not expose your RADLEY product to externely high of low temperatures on the use abrasive cleaners to clean your RADLEY product. Remove your RADLEY product immediately if it feels warm or hot. Do not attempt to wear or operate your RADLEY product whilst charging. Do not charge your RADLEY product if wet. Do not check notifications or other applications on the products display while driving or in other situations where distractions could be hazardous. Always be aware of your surroundings when using RADLEY products and services. Ensure your smartwatch is removed at regular intervals for gentle cleaning.

HEALTH WARNINGS RADLEY smartwatches contain components that emit electromagnetic fields, with some of the models containing a magnetic charging dock, please be aware that these models contain magnets. These electromagnetic fields and magnets may interfere with medical devices, such as pacemakers and implanted defibrillators. Please consult your doctor

and medical device manufacturer if you use any medical device before using a RADLEY smartwatch. The RADLEY heart rate monitor is designed for recreational use only, it is not intended for any medical use such as diagnosing or monitoring any medical conditions. The RADLEY heart rate monitor periodically emits flashing lights, please consult your doctor before use if you have epilepsy or similar conditions. • The RADLEY heart rate monitor usually provides an accurate estimate of your heart rate, but the reading can be affected by factors such as fit of the smartwatch, the physical characteristics of the wearer and the intensity of the activity. • Your RADLEY smartwatch will help calculate distances covered and calories burned during training. Please consult a doctor before starting new exercise regimes. • RADLEY smartwatches contain sensors to track your movement to closely estimate your activity, sleep, calories used etc. These close estimations are not always fully accurate · Some wearers may suffer skin irritation if the smartwatch is worn for prolonged periods, especially if you suffer from sensitive skin or have allergies. If you notice any irritation you should remove your smartwatch. To help prevent any irritation please ensure the smartwatch is removed regularly for cleaning & do not over-tighten on your wrist  $\cdot$  We recommend you remove your smartwatch each day for gentle cleaning.

In the case of material damage or personal injury caused by incorrect handling or non-compliance with the safety instructions, no liability can be accepted by RADLEY. If you have any questions or concerns, please contact us, you'll find our contact details on this leaflet.

DECLARATION OF CONFORMITY - To view our declaration of conformity certificates, or If you have any questions or concerns, please contact us, you'll find our contact details above.

Manufactured by: Peers Hardy UK Ltd, Precision House, Starley Way, Birmingham Business Park, Bickenhill Lane, Solihull, B37 7GN, UK. EU Address, Peers Hardy UK LTD, C/O Global E-commerce Experts, Rijnlanderweg 766, Unit H, 2132 NM, Hoofddorp, Netherlands

DISPOSAL OF GOODS (The crossed out wheelie bin symbol is to remind you that waste electrical products, batteries and accumulators should not be disposed of in household waste. If you are unable to reuse or recycle your article it should be disposed of at a civic amenity site or a local authority recycling facility.

Do not dispose of your RADLEY product within household waste.

- Disposal of your RADLEY packaging and product should be done in accordance with local regulations.
- · Batteries are not to be disposed of in municipal waste & require separate collection.

